Assigning Confidence to Conditional Branch Predictions

Erik Jacobsen, Eric Rotenberg**, Jim Smith

Departments of Electrical and Computer Engineering and **Computer Science University of Wisconsin — Madison http://www.cs.wisc.edu/~ericro/ericro.html

Introduction

- Branch prediction and speculative execution is becoming common in high performance processors
- Typically, all branch predictions are acted upon
- May not want to speculate if the likelihood of a branch misprediction is high
- More generally:

Vary how we act upon a branch prediction depending on the likelihood of a misprediction.

- Goal: develop hardware for assessing likelihood that a conditional branch prediction is correct
 - branch prediction confidence mechanisms

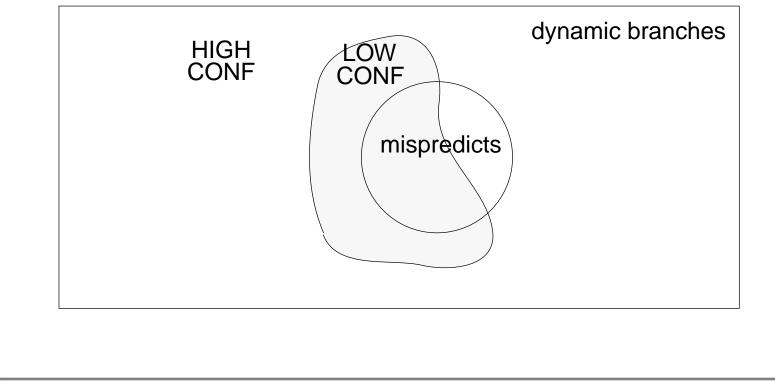
Applications

- Selective Dual Path Execution (Tim Heil)
- Guide instruction fetching in simultaneous multithreading
- Dynamic selector for N-way hybrid branch predictor (Jong-Hoon Shin)
- Branch prediction reverser (Karen Wells)

This talk: confidence mechanisms underlying these applications.

Objective

- Divide branch predictions into high and low confidence sets.
- Concentrate as many of the mispredicted branches as possible into the low confidence set, while keeping the low confidence set relatively small.



Simulation Methodology

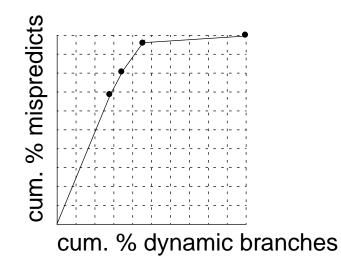
- Trace-driven simulation using IBS benchmarks
 - both user and kernel code
 - benchmarks use X libraries
- Results are shown in aggregate
- Underlying predictor: gshare, 64K entries
 - ~4% aggregate mispredict rate
- Notes:
 - all results are ideal because they apply to the given input datasets only
 - choice of underlying predictor affects results
 - did not exhaust design space (must qualify "best")

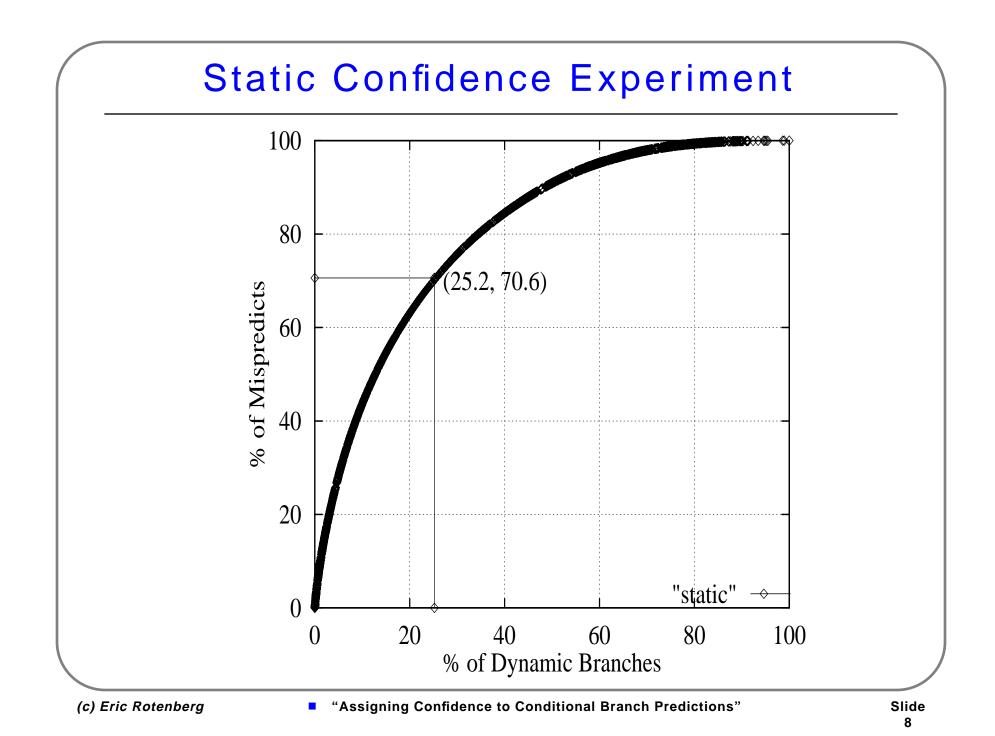
Static Confidence Experiment

- 1. Profile every static branch:
 - count the number of dynamic occurrences
 - count the number of mispredicts
- 2. Sort the static branches from worst to best mispredict rate
- 3. Going down the list of static branches, construct a graph:
 - Y-axis: cumulative % of total mispredicts
 - X-axis: cumulative % of total dynamic branches

Static Confidence (Example)

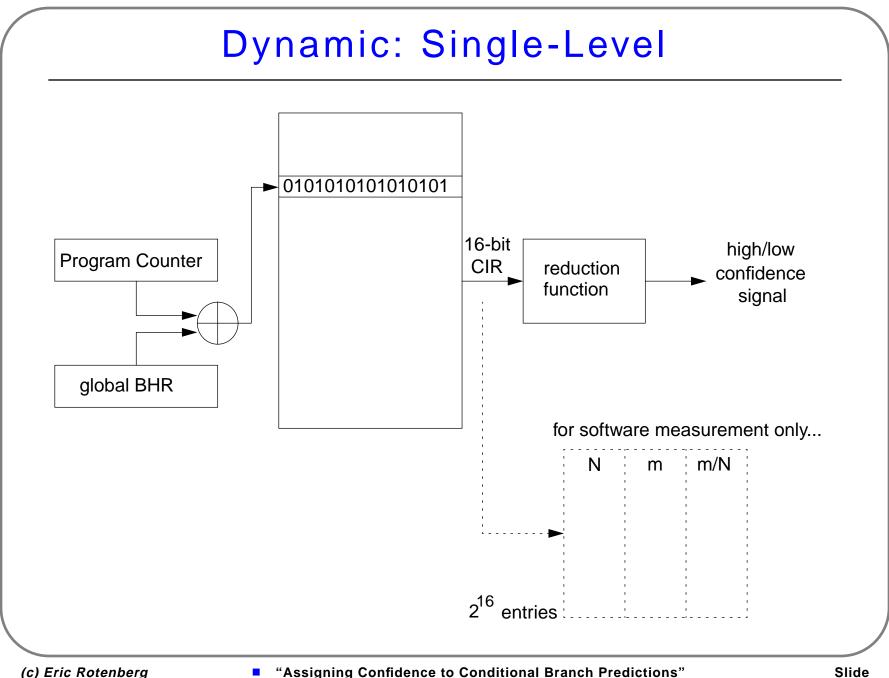
Address	occurrences: # / cum. %	mispredicts: # / cum. %	mispredict rate
0x2020	100/27%	98 / 69%	0.98
0xAF04	20/32%	18/81%	0.90
0x1234	50 / 46%	25/99%	0.50
0x982F	200 / 100%	2/100%	0.01

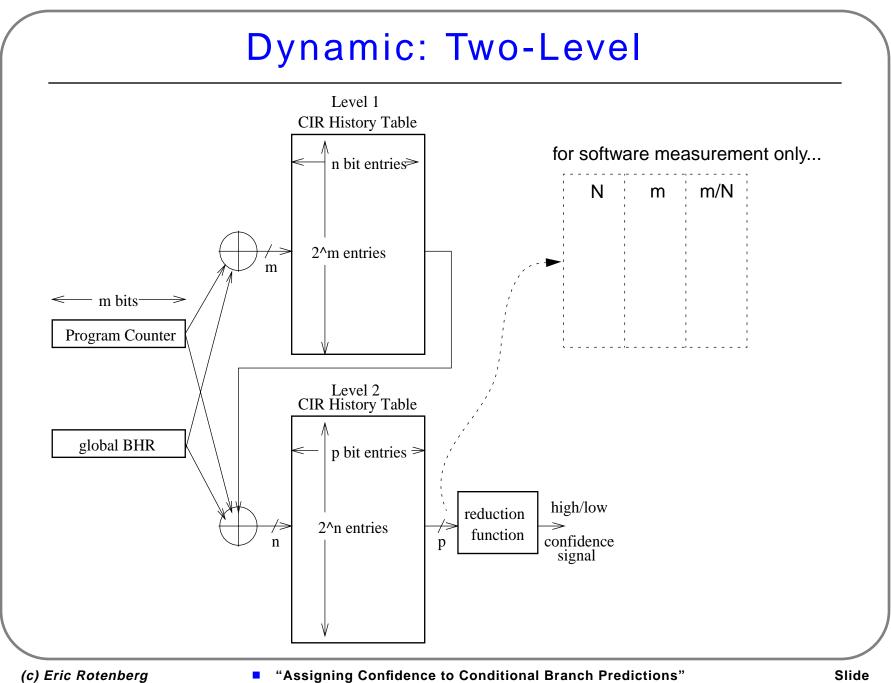




Dynamic Confidence Mechanisms

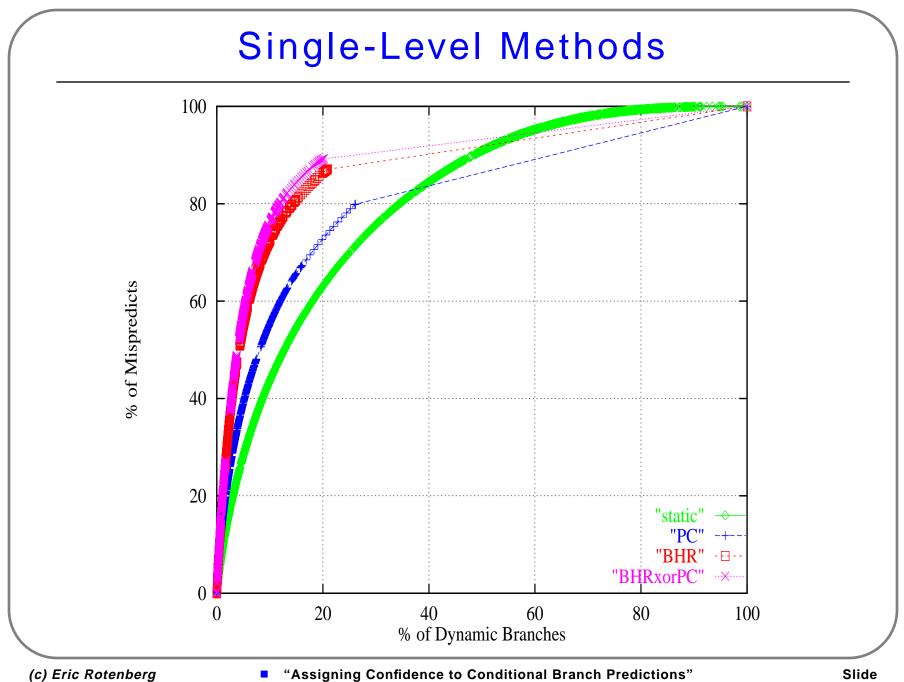
- 1. Index into a hardware table using branch PC.
- 2. Each entry in the hardware table is a shift register containing history of prediction correctness:
 - CIR ("sir"): correct/incorrect register
 - on a mispredict, shift in a '1'; else shift in a '0'
- 3. Similar to static experiment, maintain a software table that keeps a profile for each possible CIR value:
 - count number of occurrences of each CIR value (N)
 - count number of mispredicts upon seeing that CIR (m)
 - construct graph similarly (sort CIRs, plot cum. %...)

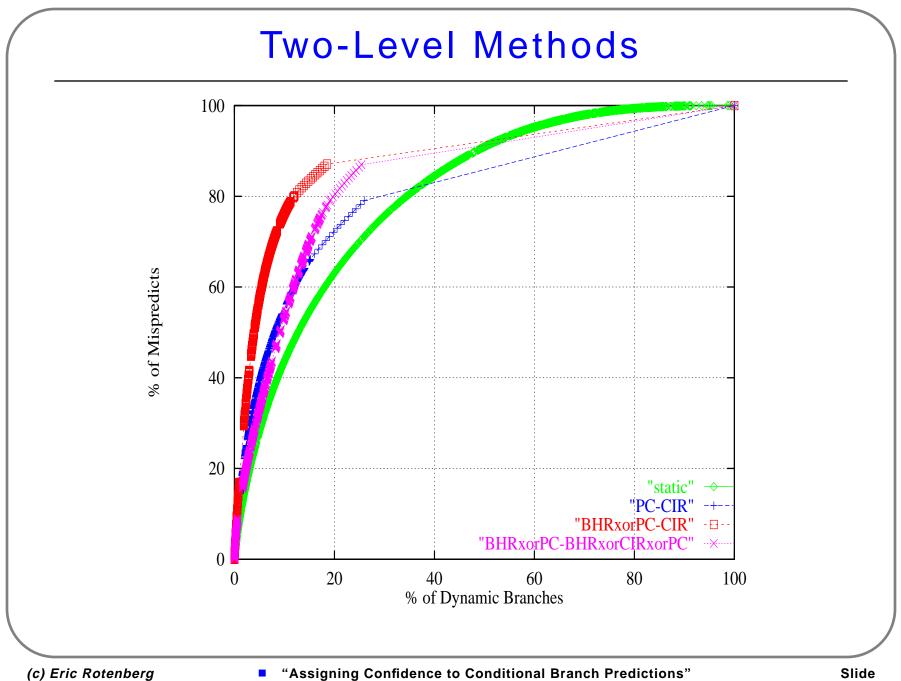


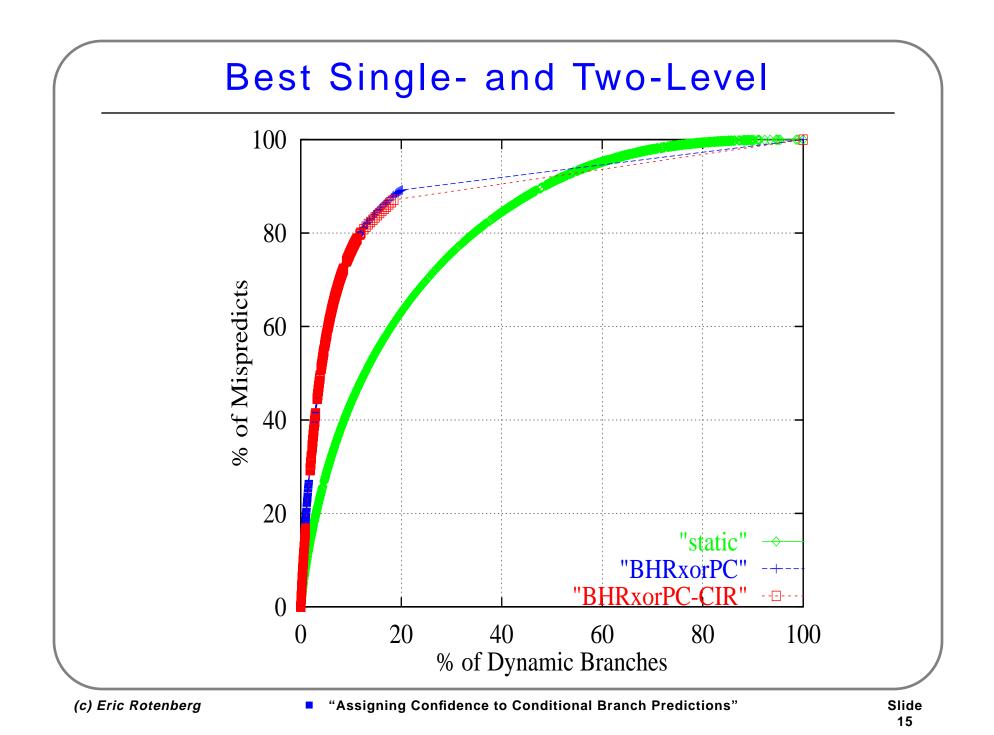


Parameters

- underlying predictor: 64K entry gshare
- CIR size (all levels) = 16 bits
- confidence table sizes:
 - first level: 64K entries
 - second level: 64K entries
- we vary indexing method, both levels
- Two sets of results:
 - limit study ("ideal") => use CIR patterns
 - implementations => use reduction functions

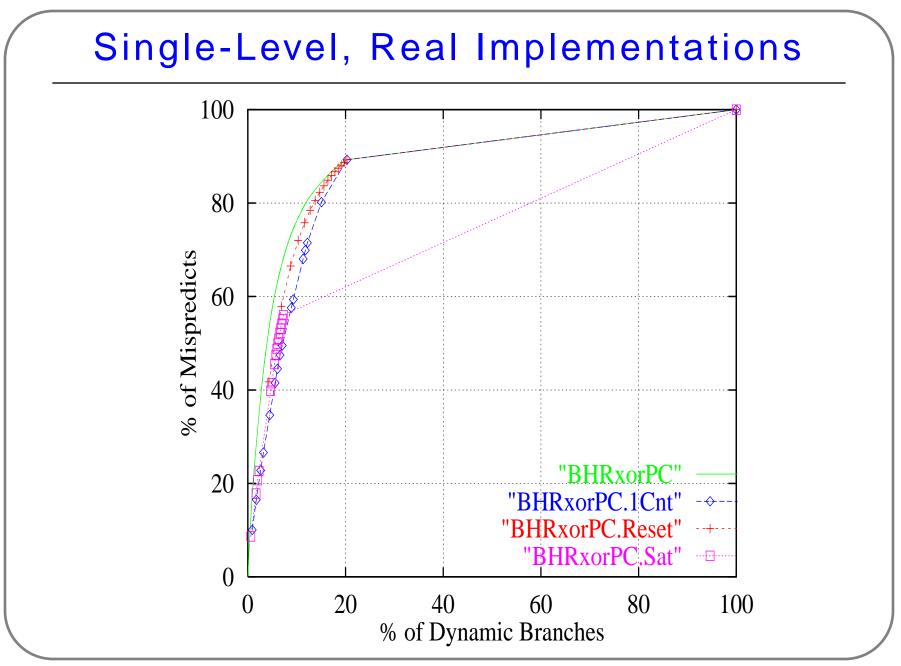




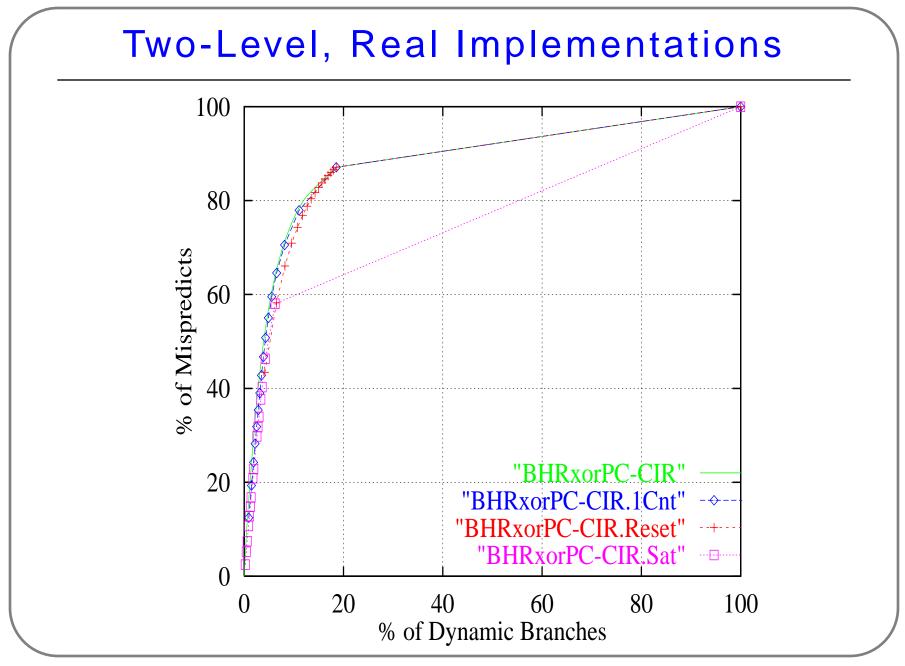


Real Implementations

- Reduction functions:
 - saturating counters Increment if correct, Decrement if incorrect.
 - resetting counters Increment if correct, Reset to 0 if incorrect.
 - ones counting Maintain CIRs in confidence table, count one bits.
- To limit graphs, we'll show only the "best" single- and twolevel methods:
 - PC xor BHR
 - PC xor BHR / CIR

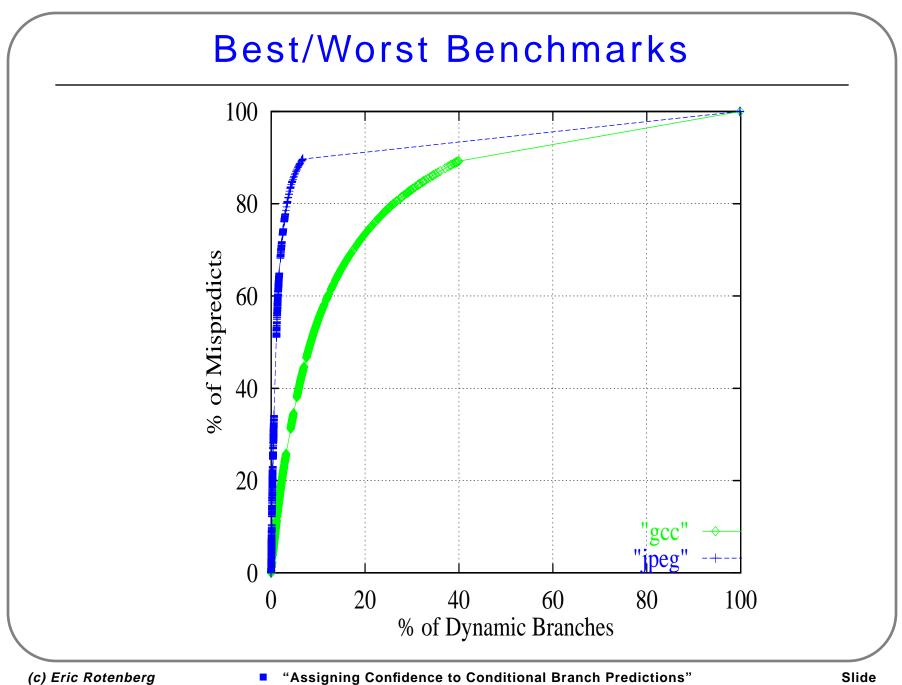


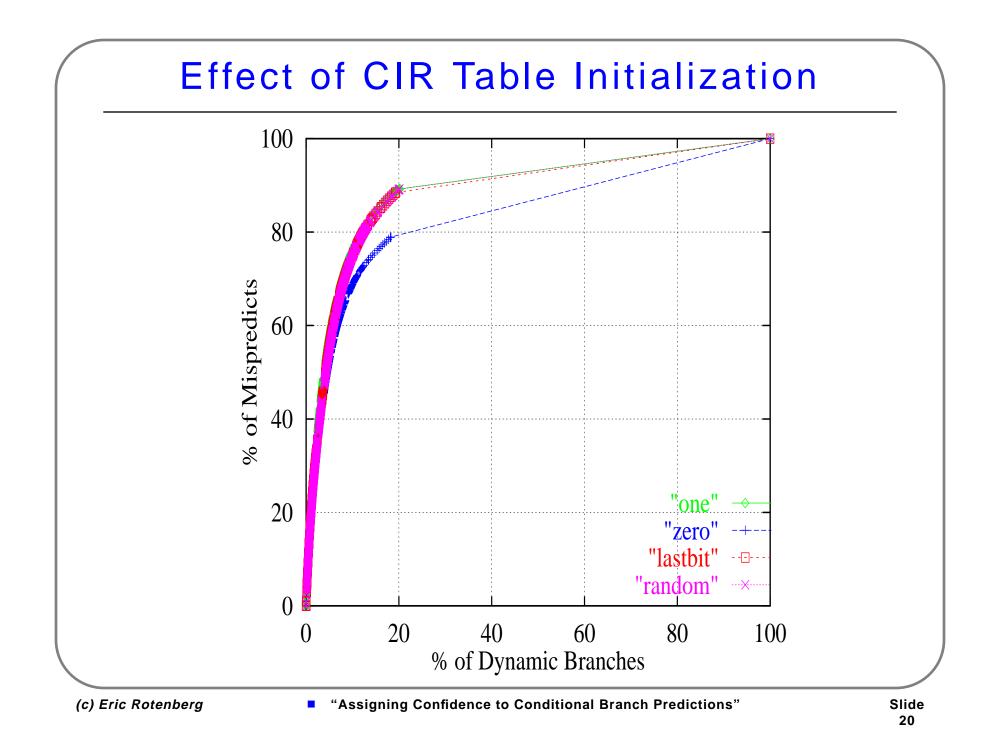
[&]quot;Assigning Confidence to Conditional Branch Predictions"



(c) Eric Rotenberg

"Assigning Confidence to Conditional Branch Predictions"





Summary

- Developed a technique for establishing high/low confidence sets (correct/incorrect history...)
- Can do much better than static confidence
- Introduced single-level and two-level dynamic schemes
 - CIR tables
 - found "best" indexing methods (BHRxorPC CIR)
 - two-level gives little or no benefit over single-level
- Introduced reduction functions
 - resetting counters achieve close to ideal
- Result: a low confidence set of 20% covers 89% of all mispredicts

Using Predictor State for Confidence Use predictor state itself for confidence? 100 80

